

# Drug–Drug, Drug–Disease and Disease–Disease Interactions in COVID-19 with Cardiovascular Diseases (CVDs)

M. Jyotsna<sup>1</sup> Y. Hemalatha<sup>1</sup>

<sup>1</sup>Department of Cardiology, Nizams Institute of Medical Sciences, Punjagutta, Hyderabad, Telangana, India Address for correspondence M. Jyotsna, MD, DM, FACC, FESC, FICC, Department of Cardiology, Nizams Institute of Medical Sciences, Punjagutta, Hyderabad 500082, Telangana, India (e-mail: janaswamyjyotsna@gmail.com).

Ind J Car Dis Wom:2020;5:216-222

### Abstract

Coronaviruses are a large family of single positive-stranded, enveloped RNA viruses that can infect many animal species and humans. Human coronaviruses can be divided based on their pathogenicity. Globally so far, over nine million people have tested COVID-19 positive, of which, 4, 25,000 are in India. The FDA for the prevention or treatment of COVID-19 has approved no drugs or biologics. Numerous other antiviral agents, immunotherapies, and vaccines continue to be investigated and developed as potential therapies. Searching for effective therapies for COVID-19 infection is a complex process. The cardiovascular disease (CVD) drugs and the COVID-19 treating drugs show potent drug–drug interactions (DDI), disease–drug interactions, and disease–disease interactions.

### **Keywords**

- cardiovascular drugs
- ► COVID-Drugs
- ► interactions
- pharmacotherapies

# Introduction

Coronaviruses are a large family of single positive-stranded, enveloped RNA viruses that can infect many animal species and humans. Initially, from bat to human is the most likely model of cross-species transmission. Based on their pathogenicity, human Coronavirus can be divided into SARS-CoV, MERS-CoV, and the current novel SARS-CoV-2 which is of high pathogenicity.<sup>1</sup>

Globally so far, over nine million people have tested COVID-19 positive, of which, 4,25,000 are in India. It is an illness caused by a Coronavirus. The primary target of the Coronavirus disease (COVID-19) is the respiratory tract and that is why it is known as severe acute respiratory syndrome Coronavirus-2 (SARS-CoV-2). The FDA has approved no biologics or a drug for the treatment and prevention of COVID-19. Nevertheless, on May 1, 2020, FDA gave emergency authorization for the use of Remdesivir; severely affected patients have shown faster recovery based on preliminary hospital data. The search for effective treatment or therapies for COVID-19 infection is a complex and dynamic process. Many potential therapies like immunotherapies, antiviral agents, and vaccines continue to be developed and investigated. Pharmacotherapy guidelines and reviews have been published for COVID-19,<sup>2</sup> including the global SOLIDARITY trail.<sup>3</sup>

The main point of this review is to discuss the drugdrug interactions (DDI) and drug-disease interactions, and we are not discussing whether the particular drugs are indicated or not.

## Emergency Drugs Approved to Treat COVID-19/SARS-CoV-2

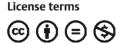
None of the drugs have proven to treat the COVID-19 infection effectively; however, clinical trials or studies are undergoing. Below are the few emergency drugs that have been approved by WHO, ICMR, FDA, etc. with some cautions.

### 1. Hydroxychloroquine-antimalarial drug

India first developed hydroxychloroquine (HCQ). On April 18, 1955, during World War II, FDA granted it approval for treating uncomplicated malarial infection, and autoimmune diseases like systemic lupus erythematosus (SLE), rheumatoid arthritis and chronic discoid lupus erythematosus (DLE).<sup>4</sup>

Mechanism: HCQ accumulates in individual organelle as well as in the parasite organelle lysosomes and affects the

**published online** September 14, 2020 **DOI** https://doi.org/ 10.1055/s-0040-1716786. ©2020 Women in Cardiology and Related Sciences



function by raising the pH. As a result of this, the virus (SARS-CoV & SARS-CoV-2) particles prevent fusion and entry into the cell. The SARS-CoV and SARS-CoV-2 target cell entry from angiotensin-converting enzyme 2 (ACE2) receptors. Terminal glycosylation of ACE2 receptors' inhibition is done by HCQ. The spike protein of SARS-CoV-2 may less efficiently interact if the ACE2 is not in the glycosylated state; thus, HCQ inhibits further viral entry.<sup>3.5</sup>

### 2. Dexamethasone: anti-inflammatory drug.

According to RECOVERY trial,<sup>6</sup> this is a lifesaving drug for moderate and severe COVID-19.

Mechanism: As the COVID-19 disease is partially due to direct viral effect or indirectly by cytokine or inflammatory storm, dexamethasone is a steroid, which mainly acts through the anti-inflammatory activity.

### 3. Azithromycin: antibacterial drug

In addition to antibacterial activity, it also has antiviral and immunomodulatory features.<sup>7</sup> Caution to be taken when combined with HCQ.

### 4. Tocilizumab: immunosuppressive drug

This humanized IgG1 monoclonal antibody, Tocilizumab, was tested for COVID-19 in the TOCOVID-19 trail.<sup>8</sup>

Mechanism: It is a genetically engineered monoclonal antibody, humanized from a mouse antihuman IL-6R antibody, which mimics the natural antibodies against the microorganisms.

#### 5. Remdesivir-antiviral drug

Drugs may be given to treat moderate-to-severe COVID-19 infected patients.

Mechanism: This drug stops the RNA polymerase enzyme, which is essential for viral replication.

### 6. Favipiravir-antiviral drug

This antiviral drug got approved for COVID-19 treatment in India, China, Russia, Italy, and Japan on June 11, 2020, but not in the US and EU.

Mechanism: It restricts transcription and replication of RNA-dependent RNA polymerase enzyme, which is essential for viral replication.<sup>9</sup>

### COVID Drug-Drug Interactions (DDI)<sup>10</sup>

### 1. Azithromycin-HCQ

Macrolides are known to produce a prolongation of QT interval, which may precipitate the cardiac arrhythmias and tordaes pointes. If this drug is combined with HCQ, there are reports of QT interval prolongation in COVID-19 patients.<sup>11</sup> In this current pandemic, HCQ or chloroquine in combination with a second-generation macrolide is being widely used for COVID-19 treatment in mild cases and as prophylactic. India moved out the drug for severe cases of treatment protocol, as an emergency use authorization was revoked by USFDA on June 15, 2020, and revised treatment guidelines were issued by ICMR.<sup>12,13</sup>

2. Azithromycin–Favipiravir, Remdesivir, Dexamethasone, Tocilizumab

No clinical interaction between these drugs is expected, depending on the metabolism, even though coadministration has not been studied.

3. HCQ-Remdesivir

In vitro, the antiviral activity of remdesivir was antagonistic by chloroquine in a dose-dependent manner, and there were decreasing levels of remdesivir triphosphate with increasing levels of chloroquine. However, this is not studied in humans. So, coadministration of HCQ with remdesivir is not recommended.<sup>14</sup>

### 4. HCQ–Tocilizumab

There are no coadministration studies with this combination. Nevertheless, interaction is likely, as HCQ is metabolized by CYPs 2C8, 3A4, and 2D6. Tocilizumab, per se, has no inhibitory or inducing effects on cytochromes directly, but indirectly it interacts through interleukins. Patients infected with COVID-19 may experience an elevation of IL-6, which has been shown to suppress expression/activity of CYP3A4, CYP2C19, CYP2C9, and CYP1A2. Tocilizumab will normalize cytochrome activity, as it is an inhibitor of IL-6. Because of this, close monitoring is required in this drug combination, even though drug dosage adjustment may not be required; however, different timing of drug administration may be essential if interact occurs.<sup>15</sup>

- 5. HCQ-Dexamethasone, Favipiravir Clinically, no significant interaction.
- 6. Remdesivir–Dexamethasone, Favipiravir, Tocilizumab Clinically no significant interaction.
- 7. Favipiravir–Dexamethasone, Remdesivir, Tocilizumab, Azithromycin, Hydroxychloroquine Clinically, no significant interaction.

## COVID-19 Drug–Cardiovascular (CVD) Drug Interactions<sup>10</sup>

The patients who already have cardiovascular disease (CVD) and those with CV risk factors are more prone to COVID-19 infection. Therefore, COVID-19 itself is known to produce CVD. The latest autopsy study<sup>16</sup> and cardiac MRI studies showed that the incidence of myocardial injury was as high as 78%.<sup>17</sup>

So, DDI and drug-disease interactions are essential in this COVID-19 era.

### Antiarrhythmics

### Favipiravir, Remdesivir, Tocilizumab

Even though coadministration has not been studied, the metabolism and clearance of these drugs do not affect antiarrhythmic drugs. So, in warranted conditions, it is safe to combine them.

### HCQ and Azithromycin

- 1. As HCQ and azithromycin are known to produce QT prolongation, better not combine with the antiarrhythmic drugs like amiodarone, which prolongs the QT.
- 2. HCQ increases propafenone concentrations due to inhibition of CP2D6 and leads to prolongation of the QT. Due to HCQ long half-life, QT prolongation persists long after the discontinuation of the drug.
- 3. HCQ or azithromycin and lidocaine coadministration are acceptable as the metabolic pathways for both drugs are

different (CYP1A2 pathway for lidocaine and CYP3A4 for other drugs).

Anticoagulants, Antiplatelets, and Fibrinolytics Favipiravir, Remdesivir, administered along with anticoagulants, antiplatelets, and fibrinolytics. No interactions expected even though studies are not done.

### **HCQ and Clopidogrel**

This combination requires caution. Even though the initial metabolic activation pathway of clopidogrel does not interfere with the HCQ metabolic pathway, clopidogrel subsequently converted to a potent inhibitor of CYP2C8 causes an increase of HCQ exposure, as HCQ undergoes CYP-mediated metabolism by CYPs 2C8, 3A4 and 2D6.

However, HCQ is safe to combine with either heparin or warfarin.

### Azithromycin and Warfarin

Even though the cause of prolongation of the prothrombin time (PT) when azithromycin is combined with coumarin-type oral anticoagulants is not known, the fact that it prolongs the PT requires monitoring.

# Azithromycin, Aspirin (Antiplatelet), Clopidogrel, and Heparin

Coadministration may not lead to clinically significant interactions of these drug combinations.

### Tocilizumab and Warfarin

CYP1A2, CYP3A4, and CYP2C9 metabolizer and S enantiomers of warfarin. Elevation of IL-6, due to COVID-19, causes suppression of expression/activity of CYP3A4, CYP2C19, CYP2C9, and CYP1A2. IL 6 inhibitor. For tocilizumab, when given with warfarin, international normalized ratio (INR) monitoring is recommended as the warfarin efficiency may decrease.

### Tocilizumab and Clopidogrel

Like warfarin, the active metabolites of clopidogrel are via CYPs 3A4, 2B6, 2C19, and 1A2. So, with tocilizumab, the clopidogrel dose may need to be increased in order to maintain the therapeutic effect.

### Dexamethasone and Warfarin

There are conflicting reports about this combination, so it is advisable to do coagulation indices to maintain the desired anticoagulant effect.

Converting warfarin to direct oral anticoagulant like apixaban is recommended with few exceptions, as monitoring of anticoagulant status is not required.

### Hypertension/Heart Failure Agents

Favipiravir, Remdesivir, Tocilizumab Coadministration with Beta-blockers, calcium channel blockers, ACE inhibitors, diuretic, angiotensin receptor blockers (ARBs), nitrates

Clinically, no significant interaction.

# HCQ, azithromycin and ACE inhibitors, diuretic, ARBs, nitrates

Clinically no significant interaction.

### HCQ and beta-blockers

Coadministration of metoprolol and HCQ increased metoprolol AUC and Cmax by 72% and 65%, respectively.<sup>18</sup> So, PR interval prolongation of metoprolol and QT prolongation of HCQ requires motoring in this combination.

### **HCQ and calcium channel blockers**

Diltiazem can prolong the PR interval, and HCQ and azithromycin can prolong the QT interval. So, potential interactions may be seen.

### HCQ, azithromycin, and ivabradine

Ivabradine causes bradycardia associated QT prolongation. So, it is recommended not to combine with drugs that cause QT prolongation, like HCQ and azithromycin.

### HCQ, azithromycin, and digoxin

Renal transporters OATP4C1 and P-GP eliminate digoxin through the kidney. HCQ inhibits P-GP, so digoxin levels may increase. Besides, digoxin also can prolong the PR interval. When patients are receiving both HCQ and digoxin, serum digoxin levels should be closely monitored.

### HCQ, azithromycin, and diuretics

Diuretics may produce hypokalemia, which requires monitoring when HCQ is coadministrated.

### Dexamethasone and digoxin

This combination may cause an increased risk of digoxin-induced arrhythmias due to hypokalemia.

### Lipid Lowering Agents

# Favipiravir, Remdesivir, Tocilizumab, Hydroxychloroquine, Azithromycin, Dexamethasone, and lipid-lowering agents

Clinically, no significant interaction.

#### Lopinavir/Ritonavir

- 1. This drug is known to produce different AV blocks and QT prolongation. So, it is not to be combined with the drugs which prolong the QT.
- 2. Serum lipids may be increased.
- 3. They inhibit the CYP3A4 activity. This drug combination.
  - a. With statins, it increases the statin levels, so side effects of statins occur like rhabdomyolysis.
  - b. With clopidogrel or prasugrel, the serum concentration of active metabolites of these drugs decreases. So, the efficiency of these antiplatelets decreases.
  - c. With ticagrelor, it increases the serum concentration of active metabolites. So, the side effects of this antiplate-let drug increase.
  - d. With factor Xa inhibitors (apixaban and rivaroxaban) increase the concentration of these drugs, causing increasing bleeding risk.

However, according to Cao et al, there was no survival benefit treated with lopinavir/ritonavir in hospitalized adult patients with severe COVID-19.<sup>19</sup>

### Ribavirin

This is an antiviral drug tried in COVID-19 in combination with other antiviral drugs.

- 1. It causes increase levels of lopinavir/ritonavir when given in combination.
- 2. It reduces the effect of warfarin.

In ► **Table 1**, the above said COVID-19 drug–CVD drug interactions were summarized. At the same time, few drugs need a dose, and adjustments are described in ► **Table 2**.

# COVID 19 Drugs and Cardiovascular Disease (CVD) Drugs Interactions

Not only does COVID-19 involve the cardiovascular system, the presence of CVD itself is a significant risk factor of COVID-19 disease development, which adds a bad prognosis also. Nearly one-fourth of patients with COVID-19 develop heart failure, and 7 to 33% of the deaths in COVID-19 were due to cardiogenic shock or arrest. It is essential to know the COVID-19 drug interaction in patients of CVD.

### Potential Cardiac Side Effects of Current Medications Being Tried for COVID-19 Management

- 1. **Methylprednisolone** causes fluid retention, electrolyte derangement (especially hypokalemia), hypertension, and may increase viral shedding. Steroids should be avoided in patients of CVD with COVID-19 unless indicated as moderate-to-severe COVID disease.<sup>20</sup>
- 2. **Interferon** is an investigational drug for COVID-19 treatment. It affects the conduction system and is toxic to myocytes.<sup>21</sup>
- 3. **Remdesivir**, which is also an investigational drug, may produce hypotension and bradycardia in 1% of patients.<sup>22</sup>
- 4. **Tocilizumab**, even though known to increase cholesterol levels, is not yet known for long-term cardiac morbidity and mortality.<sup>23</sup>

# Effect of CVD Drug in COVID-19

As the virus enters through the cell via ACE receptors, initially, there was concern about the usage of ACE and ARB's role in increasing the proneness to develop the disease,<sup>24</sup> as these drugs increase the ACE receptor levels further debated. Different hypertensive societies mentioned the safety and continuation of these drugs wherever it is indicated.<sup>25</sup>

## Effect of COVID 19 ON CVD Disease

There is a separate review in the same issue mentioning the cardiovascular manifestations of COVID-19.

We are briefly discussing the impotence of COVID-19 in the management of CVD (**Fig. 1**) as COVID-19 imposes a significant burden on the diseased or compromises the CV system. COVID-19 causes profound systemic illness, impacting the CV system (**-Fig. 2**). Rapid triage of non-COVID-19 CVD patients and healthcare workers' (HCWs) safety is compromised.

Besides, COVID-19 patients with CVD may have an increase in the severity of underlying heart disease.

- 1. Heart failure is exaggerated in dilated or ischemic cardiomyopathy patients.
- 2. Stent thrombosis due to COVID-19 was reported.
- 3. Arrhythmias may be precipitated in ischemic heart disease or cardiomyopathy patients. The mechanisms are mentioned in **Fig. 2**.
- 4. Pulmonary artery hypertension severity may increase in both primary and secondary pulmonary hypertensive patients due to venous thromboembolism on account of COVID-19.
- 5. May precipitate acute coronary syndrome in stable coronary artery disease. Atherosclerotic plaque rupture may occur in susceptible patients due to the profound inflammatory response and hemodynamic changes associated with severe disease, as demonstrated by Kwong et al in influenza infection<sup>26</sup>

Drug	CV drug class interactions	CV adverse effects
Remdesivir	N/A	Unknown
Lopinavir/ritonavir	Antiplatelets anticoagulants statin antiarrhythmics	Different AV blocks; QT prolongation; increased serum cholesterol
Chloroquine/hydroxychloroquine	Antiarrhythmics	AV block, bundle-branch block, QT prolongation, torsades de pointes
Interferon- $\alpha$ , $\beta$	Warfarin	hypotension, arrhythmia, cardiomyopathy, myocardial infarction
Methylprednisolone	Warfarin	Fluid retention, electrolyte disturbances, and hypertension
Tocilizumab	Antiplatelets anticoagulants statins evo- locumab beta-blockers antiarrhythmics	Hypertension Increased serum cholesterol

Table 1         Summarized potential CVD and COVID-19 drug interaction	ns
--	----

Abbreviations: CVD, cardiovascular disease.

Therapy	Specific interaction	MOA of drug interaction and specific dose adjustments	Additional monitoring	
Chloroquine/HCQ	Beta-blockers	Dose reduction of beta-blockers may be required		
	QT-prolonging antiarrhythmics	Further increases QT	Monitor ECG	
	Digoxin	Dose reduction of digoxin may be needed	Monitor serum digoxin levels	
Interferon-alpha, beta Warfarin		Decreased dose may be needed	Monitor INR	
Lopinavir/ritonavir	Anticoagulants Direct factor Xa inhibitors Warfarin	Increases the serum concentrations of direct factor Xa inhibitors May decrease serum concentration of warfarin	Monitor INR with warfarin	
	Statins	Increases the concentration of statins	Start at lowest possible dose statins and titrate up.	
	QT-prolonging antiarrhythmics and digoxin Ranolazine Ivabradine	More increase in QT	Monitor ECG Monitor digoxin level	
Methylprednisolone	Anticoagulants Warfarin	Decreased dose may be needed	Monitor INR	
Remdesivir	N/A	-	N/A	
Tocilizumab	Anticoagulants Direct factor Xa inhibitors Warfarin	No dose adjustment recommendation	Monitor INR	
	Antiplatelets		-	
	Statins		-	
	Beta-blockers		-	
	Antiarrhythmics		-	

Table 2	In the Settinc	i of DDI, d	lrug dos	ing and	adjustment recom	mendation

Abbreviations: DDI, drug-drug interaction; INR, international normalized ratio; HCQ, hydroxychloroquine.

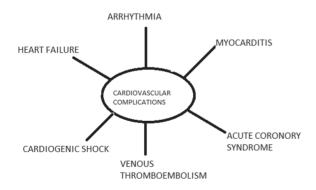
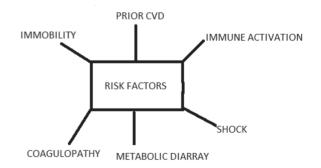
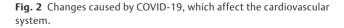


Fig. 1 Potential cardiovascular complications result from COVID-19.





# Effect of CVD on COVID-19

There is a separate review in the same issue mentioning the underlying CVD predisposing to COVID-19. Hypertension, diabetes mellitus and underlying ischemic heart disease are predisposing risk factors for the development of the COVID-19.

# **Considerations for CV Society**

Even though there are definitive guidelines and recommendations for CVD management, they require modification during the COVID-19 era, as all previous recommendations cannot be directly implemented. In **-Table 3**, those modified recommendations by various CV societies are mentioned (**-Table 3**).

**Table 3** Recommendations by different CV societies for CVDmanagement in the COVID-19 era

Society/ guideline	Key recommendations	
ACC Clinical Guidance <sup>27</sup>	<ol> <li>Establish protocols for diagnosis, triage, isolation of COVID-19 patients with CVD or CV complications</li> <li>Develop acute myocardial infarction-specific protocols (i.e., PCI and CABG) for COVID-19 outbreak</li> </ol>	
ESC Council on Hypertension Statement on COVID-19 <sup>28</sup>	To continue ACE inhibitor or ARB therapy.	
European Society of Hypertension <sup>29</sup>	To continue ACE inhibitor or ARB therapy. In the case of shock, HCWs should continue or discontinue ACE inhibitors and ARB therapy on a case-by-case basis.	
Hypertension Canada <sup>28</sup>	Home blood pressure medical regimen to continue	
Canadian Cardiovascular Society <sup>30</sup>	Continuation of ACE inhibitor, ARB, and ARNI therapy	
Internal Society of Hypertension <sup>31</sup>	Endorse the ESC Hypertension Statement	

Abbreviations: ACE, angiotensin-converting enzyme; ARNI, angiotensin receptor–neprilysin inhibitor; ARB, angiotensin receptor blocker; CABG, coronary artery bypass graft; CVD, cardiovascular disease; PCI, percutaneous coronary intervention.

### Are There Any Difference in Gender in these Drug–Drug Reactions

- 1. HCQ– Frontline HCWs are advised to take HCQ prophylaxis, and 70% of HCWs are females. According to studies,32,33 HCQ is less toxic to females, so we may consider prolonging HCQ prophylaxis for female HCQ; however, it requires confirmation by randomized controlled clinical trials.
- 2. HCQ is required in breastfeeding females, and then breastfeeding is to be stopped, as it is secreted in the milk.
- 3. The conversion of warfarin to direct oral anticoagulant is advisable in the COVID-19 era to facilitate easy monitoring, except pregnant and lactating women (other exceptions are mentions in the scientific statement).
- 4. Tocilizumab can be given during pregnancy when indicated in severe COVID-19
- Primary pulmonary hypertensive disease (PPH) is common in females. Remdesivir, for the treatment of COVID 19, should be given cautiously to patients on phosphodiesterase inhibitors as a treatment for PPH. Both drugs affect mutually and may anticipate DDI.

## Conclusions

COVID-19 involves the different components of the CV system, and CVDs themselves constitute a significant risk factor for COVID-19 infections. So, the doctors treating COVID-19 patients should be aware of the drug-drug and drug-disease interaction to safely and effectively manage CVD patients with COVID-19. HCQ and azithromycin have significant drug interactions with other CVD drugs, and the least interaction happens with remdesivir. Other antiviral drugs again require close monitoring, as CVD drug interactions are more. Steroids, which proved to be life-saving in the RECOVERY trial have significant drug-disease interaction in CVD patients. However, whenever either COVID-19 drug or CVD drug is essential to use, with close monitoring of the interactions, drugs can be given. Probably, artificial intelligence (AI) applications in detecting these interactions may be useful in the future than conducting multiple trials to know them.

### **Conflicts of Interest**

None declared.

#### Reference

- 1 Basu-Ray I, Almaddah NK, Adeboye A, Soos MP. Cardiac Manifestations of Coronavirus (COVID-19). Treasure Island (FL): StatPearls Publishing; 2020
- 2 Bergman SJ, Treatment of Coronavirus Disease 2019 (COVID-19): Investigational Drugs and Other Therapies 2020. Available at: https://emedicine.medscape.com/article/ 2500116-overview
- 3 Vincent MJ, Bergeron E, Benjannet S, et al. Chloroquine is a potent inhibitor of SARS coronavirus infection and spread. Virol J 2005;2:6910.1186/1743-422X-2-69[PubMed:16115318]
- 4 Wishart DS, et.al. DrugBank: Hydroxychloroquine, Accession Number DB01611. Available at: https://www.drugbank.ca/ drugs/DB01611
- 5 Wang M, Cao R, Zhang L, et al. Remdesivir and chloroquine effectively inhibit the recently emerged novel coronavirus (2019-nCoV) in vitro. Cell Res 2020;30(3):269–271
- 6 Health RM, Ed. BBC NEWS HEALTH, Coronavirus: What is dexamethasone, and how does it work?; 2020. Available at: HYPERLINK "https://doi.org/10.1038/s41422-020-0282-0%20 4%20feb,2020" https://doi.org/10.1038/s41422-020-0282-0. Accessed February 4, 2020
- 7 Bleyzac N, Goutelle S, Bourguignon L, Tod M. Azithromycin for COVID-19: More Than Just an Antimicrobial? Clin Drug Investig 2020;40(8):683–686
- 8 Tocilizumab in the Treatment of Coronavirus Induced Disease (COVID-19) (CORON-ACT), ClinicalTrials.gov Identifier: NCT04335071
- 9 Faith mokobi, Favipiravir- properties, uses, mechanism, side effects, COVID-19, Jun 25, 2020. Available at: https://clinicaltrials.gov/ct2/show/NCT04335071
- 10 COVID-19 Drug Interactions. Available at https://www. covid19-druginteractions.org/checker. Accessed August 19, 2020
- 11 Chorin E, Wadhwani L, Magnani S, et al. QT interval prolongation and torsade de pointes in patients with COVID-19 treated with hydroxychloroquine/azithromycin. Heart Rhythm 2020 (e-pub ahead of print). doi: https://doi.org/10.1016/j. hrthm.2020.05.014
- 12 Mehra MR, Ruschitzka. F, Patel AN. Hydroxychloroquine or chloroquine with or without a macrolide for treatment of COVID-19: a multinational registry analysis. The Lancet 2020 (e-pub ahead of print). doi: https://doi.org/10.1016/ S0140-6736(20)31324-6
- 13 FDA: Emergency use Authorization for Hydroxychloroquine and Chloroquine Revoked. Available at: https://www.fda.gov/ news-events/press-announcements/coronavirus-covid-19-update-fda-revokes-emergency-use-authorization-chloroquine-and. Accessed June 15, 2020
- 14 FDA. Remdesivir by Gilead Sciences: FDA Warns of Newly Discovered Potential Drug Interaction That May Reduce Effectiveness of Treatment. Available at: https://www.fda.gov/ safety/medical-product-safety-information/remdesivir-gilead-sciences-fda-warns-newly-discovered-potential-drug-interaction-may-reduce. Accessed August 19, 2020
- 15 COVID-19 drug interactions by the University of Liverpool. Available at: https://www.covid19-druginteractions.org/
- 16 Lindner D, Fitzek A, Bräuninger H, et al. Association of cardiac infection with SARS-CoV-2 in confirmed COVID-19 autopsy

cases. JAMA Cardiol 2020 (e-pub ahead of print). doi: 10.1001/ jamacardio.2020.3551

- 17 Puntmann VO, Carerj ML, Wieters I, et al. Outcomes of cardiovascular magnetic resonance imaging in patients recently recovered from Coronavirus disease 2019 (COVID-19) JAMA Cardiol 2020 (e-pub ahead of print). doi: 10.1001/ jamacardio.2020.3557
- 18 Interaction Report from www.covid19-druginteractions.org. Available at at: https://www.covid19-druginteractions.org/By the University of Liverpool
- 19 Cao B, Wang Y, Wen D, et al. A Trial of lopinavir-ritonavir in adults hospitalized with severe Covid-19. N Engl J Med 2020;382(19):1787–1799
- 20 Schäcke H, Döcke WD, Asadullah K. Mechanisms involved in the side effects of glucocorticoids. Pharmacol Ther 2002;96(1):23–43
- 21 Sonnenblick M, Rosin A. Cardiotoxicity of interferon. A review of 44 cases. Chest 1991;99(3):557–561
- 22 Mulangu S, Dodd LE, Davey RT Jr, et al; PALM Writing GroupPALM Consortium Study Team. A randomized, controlled trial of Ebola virus disease therapeutics. N Engl J Med 2019;381(24):2293–2303
- 23 Soubrier M, Pei J, Durand F, Gullestad L, John A. Concomitant use of statins in tocilizumab-treated patients with rheumatoid arthritis: a post hoc analysis. Rheumatol Ther 2017;4(1):133–149
- 24 de Abajo FJ, Rodríguez-Martín S, Lerma V, et al; MED-ACE2-COVID19 study group. Use of renin-angiotensin-aldosterone system inhibitors and risk of COVID-19 requiring admission to hospital: a case-population study. Lancet 2020;395(10238):1705–1714
- 25 Maddury J, Paramjyothi GK. Need of the Hour– COVID-19 for Cardiologists, CC BY-NC-ND 4.0. Indian J Cardiovascular Disease in Women WINCARS 2020;5(1):4–7
- 26 Waxman DA, Kanzaria HK, Schriger DL. Acute myocardial infarction after laboratory-confirmed influenza infection. N Engl J Med 2018;378(26):2538–2539
- 27 American College of Cardiology. COVID-19 Clinical Guidance for the Cardiovascular Care Team. Accessed Mar 10, 2020, Google Scholar. Available at: https://www.acc.org/~/media/ 665AFA1E710B4B3293138D14BE8D1213.pdf
- 28 Hypertension Canada's Statement on Hypertension, ACE-Inhibitors, and Angiotensin Receptor Blockers, and COVID-19. Accessed Mar 27, 2020, *Google Scholar*
- 29 European Society of Cardiology. Position Statement of the ESC Council on Hypertension on ACE-Inhibitors and Angiotensin Receptor Blockers. Accessed Mar 27, 2020, *Google Scholar*
- 30 Canadian Cardiovascular Society. COVID-19 and concerns regarding the use of ACEi/ARB/ARNi medications for heart failure or hypertension Accessed Mar 27, 2020, *Google Scholar*
- 31 International Society of Hypertension. A Statement From the International Society of Hypertension on COVID-19, Accessed Mar 27, 2020, *Google Scholar*
- 32 Joyce E, Fabre A, Mahon N. Hydroxychloroquine cardiotoxicity presenting as a rapidly evolving biventricular cardiomyopathy: key diagnostic features and literature review. Eur Heart J Acute Cardiovasc Care 2013;2(1):77–83
- 33 Hage MP, Al-Badri MR, Azar ST. A favorable effect of hydroxychloroquine on glucose and lipid metabolism beyond its anti-inflammatory role. Ther Adv Endocrinol Metab 2014;5(4):77–85